

LG MOUNTAIN

TRIAL STATUS: UK RECOMMENDED

PARENTAGE: HARLEOUIN X KWS GLACIER

AHDB

High yielding 2-row feed barley with the added benefit of early maturity

KEY STRENGTHS

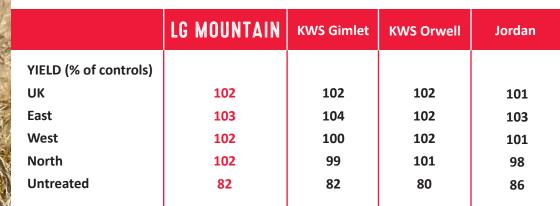
Consistent yield performance over all seasons

High yield potential, particularly in the north

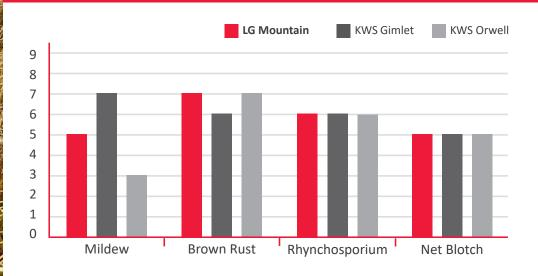
Earlier maturity

Short strawed variety with good response to PGR & fungicide

Good grain quality attributes with a high specific weight



DISEASE RESISTANCE





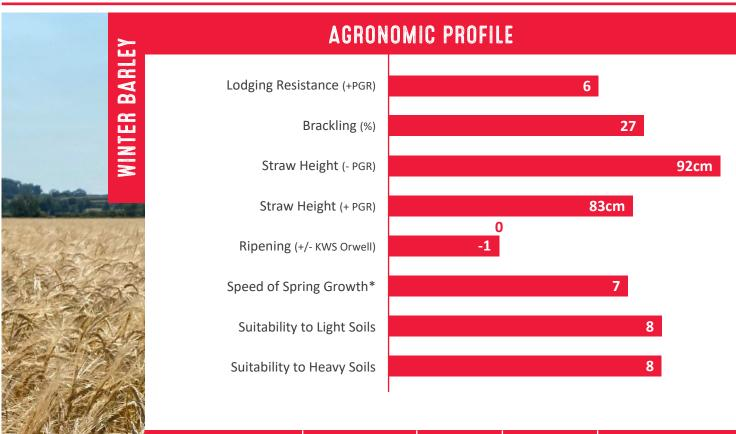




LG MOUNTAIN

EEDERS REFERENCE: LGBU14 6669 TRIAL STATUS: UK RECOMMENDED PARENTAGE: HARLEQUIN X KWS GLACIER

High yielding 2-row feed barley with the added benefit of early maturity



	LG MOUNTAIN	KWS Gimlet	KWS Orwell	Jordan
GRAIN QUALITY				
Specific Weight (kg/hl)	70.5	69.5	68.8	69.8
Screenings (% through 2.25 mm)	1.9	2.0	1.6	1.3
Screenings (% through 2.5 mm)	6	5.9	4.9	3.7

All data is from the AHDB Recommended List 2022/23 database. See https://ahdb.org.uk/rl for full dataset. On the 1-9 scales, high figures indicate that the variety shows the character to a high degree. (e.g. high resistance). () = limited data. Agronomic features marked with * are breeders perspective.

